



### **Adult Teaching Suggestions**

We hope you find these Pre-Key Stage Standard suggestions useful. Please be aware that the suggestions and resources mentioned are potential ways to check understanding relating to the relevant strands. Other resources may be needed in addition to those suggested.

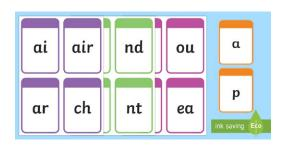
#### **Strand D** - Transcription

The pupil can identify or write the 40+ graphemes in Standard 4 of English language comprehension and reading on hearing the corresponding phonemes. Pupils should respond using their usual form of communication – this could be sign, using a word processor, switch or communication aid.

#### **Task**

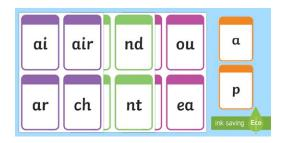
#### Activity One - Sound Scribers

Use the Phase 2-5 Phoneme Flash Card Pack for pupils to practise identifying all 40+ graphemes on hearing the corresponding phonemes. Place a selection of the cards in front of the pupils (approximately 10 cards would be ideal). Call out a phoneme from the selection and ask them to select the appropriate grapheme card. Extend this activity by asking pupils to write down the grapheme with, and then without, the flashcard after hearing the phoneme. Use a range of media and sensory materials to engage pupils in the writing process.



#### Activity Two - Find and Write

Use the Phase 2-5 Phoneme Flash Card Pack again, distributing the sound cards throughout the classroom or outdoor area. Ask the pupils to find as many cards as they can within a given time period. Once the time is up, pupils can team up with a partner to write down their phonemes on a whiteboard or any other media chosen. Make it more challenging by asking the pupils to take turns reading out the sound cards to each other; their partner can write down the corresponding grapheme without peeking.



#### Activity Three - I Spy!

Use the I Spy Resource Pack for pupils to listen to a range of phonemes and then write the corresponding graphemes.





### I Spy with My Little Eye Checklist

Tick the box when you find the matching picture.

pen	peg	bin	cup
<b>'</b>			'
cat	bus	сар	box
can	dog	pot	pig
net	sun	man	zip
wig	bat	dad	hen
log	bun	van	
jug	mop	mug	
pan	tap	leg	
hat	jam	bag	
bed	map	rat	



# I Spy with My Little Eye



## I Spy with My Little Eye





Find something beginning with...



Find something beginning with...



Find something beginning with...



Find something beginning with...



Find something beginning with...



Find something beginning with...





## I Spy with My Little Eye





Find something beginning with...



Find something beginning with...



Find something beginning with...



Find something beginning with...



Find something beginning with...



Find something beginning with...





## I Spy with My Little Eye





Find something beginning with...



Find something beginning with...



Find something beginning with...



Find something beginning with...



Find something beginning with...





# I spy with my little eye





# I spy with my little eye



Find something with...







Find something with...





# I spy with my little eye...




## I Spy - Read and Match

Can you read these words and then find them on the I Spy Poster?

check	chill	chop	rich
		[-	


Read the words, then cut out the pictures and match them to the right words.

check	chill	chop	rich





## I Spy Transport Scene Activity





### I Spy Transport Scene Checklist

☐ Mini	□ Plane	☐ Electric Train
☐ Tow Truck	□ Sail Boat	☐ Horse Rider
□ Lorry	☐ Yacht	☐ Pedestrian
☐ Tractor	☐ Cruise Ship	☐ Penny Farthing
☐ Ambulance	□ Cargo Ship	
☐ Cyclist	☐ Hot Air Balloon	
□ Police Car	☐ Zeppelin	
☐ Limo	☐ Helicopter	
□ Drag Racer	☐ Hang Glider	
☐ Jet Pack	☐ Bus	
☐ Person Meditating	☐ Firetruck	
☐ Black Convertible	☐ Motor Bike	
☐ Red Convertible	☐ Black Taxi Cab	
□ Steam Train	☐ Yellow Sports Car	



S

a

t



N

M

d



REGENT STUDIES
Focused education on life's walk!
www.regentstudies.com

CR

2

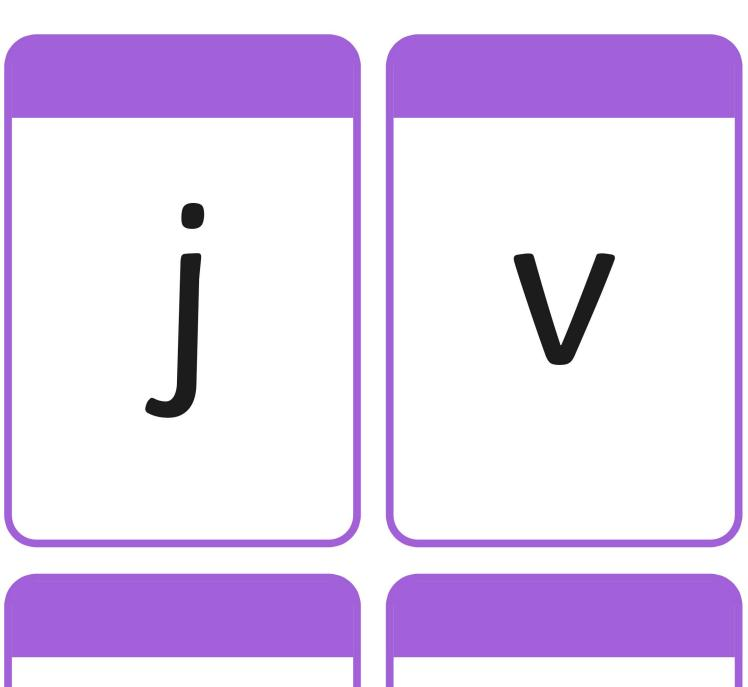


REGENT STUDIES
Focused education on life's walk!
www.regentstudies.com




SS









y

Z

ZZ

qu



Ch

Sh

th

ng



al

ee

igh

00



00

ar

Or

U



01/

OL

ear

dir



# ure

# er



St

nd

MD

nt



ne

ft

Sk

Lt



lp

lR

pt



Xt

tr

dr

gr



Cr

br

Sl

Sp



St

fr

0

fl



gl

P

C

tw/



SM

pr

SC

Sk



SI

nch

SCI

Shr



# thr str



a J

OU

ie

ea



0

l

ue

CLV/



# W/L

# ph

eW

00



all

ey

 $a_{e}$ 

**e** e



. L\_\_e

0\_\_e

**u**\_e

